


ROOFTOP SUPPORTS for ELECTRICAL JOBS



8-BASE STRUT-2



RSS SADDLE SUPPORT



MIRO 16-BASE STRUT-12

MIRO Industries offers a variety of rooftop support solutions including supports that accommodate electrical, solar, and other conduit applications.

Our friendly staff is available to assist you and provide the right solutions for any rooftop support job.

MIRO STRUT SUPPORTS



8-Base Strut-2



8-Base Strut-5



8-Base Strut-8




8-Base Strut-12



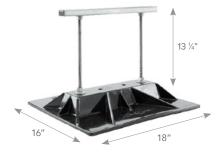
12-Base Strut-8



12-Base Strut-12



16-Base Strut-8



16-Base Strut-12

MODEL	HEIGHT RANGE	STRUT LENGTH	MAX LOAD*	CASE QTY.	SHIPPING WEIGHT
8-BS-2	2 ½"	8"	172 lbs.	12	22 lbs.
8-BS-5	3 ½" - 5 ¾"	8"	172 lbs.	12	23 lbs.
8-BS-8	3 ½" - 8 ¾"	8"	172 lbs.	12	26 lbs.
8-BS-12	3 ½" - 12 ¾"	8"	172 lbs.	7	18 lbs.
12-BS-8	4 1/4" - 9 1/4"	12"	335 lbs.	8	31 lbs.
12-BS-12	4 ¼" - 13 ¼"	12"	335 lbs.	6	26 lbs.
16-BS-8	4 3/4" - 9 1/4"	16"	578 lbs.	4	33 lbs.
16-BS-12	4 ¾" - 13 ¼"	16"	578 lbs.	4	50 lbs.**

 $^{^{*}}$ Max load based on limiting the roof membrane to a load of 3 psi. Ultimate capacity of support is not listed.

 $[\]ensuremath{^{**}}$ Dimensional shipping weight. Not actual case weight.

MIRO STRUT SUPPORTS



20-Base Strut-4




20-Base Strut-8



20-Base Strut-18





7½" 10"

24-Base Strut-5

36-Base Strut-5

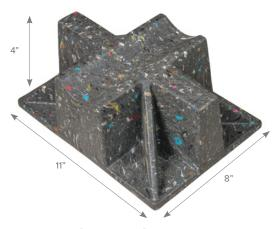
48-Base Strut-5

MODEL	HEIGHT RANGE	STRUT LENGTH	MAX LOAD*	CASE QTY.	ACTUAL PRODUCT WEIGHT
24-BS-5	4 %" - 6 %"	24"	115 lbs./ft.	1	5 lbs/unit
36-BS-5	4 %" - 6 %"	36"	115 lbs./ft.	1	7.5 lbs/unit
48-BS-5	4 %" - 6 %"	48"	115 lbs./ft.	1	10 lbs/unit
20-BS-4	4 1/8"	20"	960 lbs.	1	13 lbs/unit
20-BS-8	5 ½" - 9 ½"	20"	960 lbs.	1	14 lbs/unit
20-BS-18	5 ½" - 19"	20"	960 lbs.	1	15 lbs/unit

 $^{^{*}}$ Max load based on limiting the roof membrane to a load of 3 psi. Ultimate capacity of support is not listed.

ROOFTOP SLEEPER SUPPORT

Rooftop Sleeper Support is a MIRO brand with a Saddle Support that allows for affordable and easy rooftop support installation. The base features a pipe saddle to allow for quick installation of pipe up to 3". Strut may be easily added by screwing directly into the durable plastic base, allowing for many different configurations.



Saddle Support

MIRO RAMPS, STAIRS, & PLATFORMS

MIRO has many rooftop access solutions designed to meet your site and OSHA standards.

- MIRO Bridge Crossovers can span across pipes, cable trays, or other obstructions.
- MIRO Ramps are perfect for spanning cable trays or other small obstructions.
- MIRO Service Platforms can be installed for access to electrical junction boxes or other rooftop equipment.



SINGLE STEP CROSSOVER



CUSTOM RAMP



RAMP OVER CABLE TRAYS



SERVICE PLATFORM

